6 DEALER MANUAL FOR H400 (FM G312.250.D)



CONTENT

6.1 Introduction	
6.2 Specifications	3
6.2.1 Outline and geometric size	3
6.2.2 Surface	3
6.2.3 Storage Information	3

6.3 Drive Unit Installation4
6.3.1 List of Tools to be used4
6.3.2 Motor Installation
6.4 Maintenance

BAFANG

6.1 INTRODUCTION



Product Model EM G312.250.D

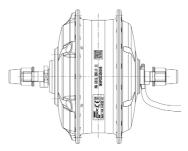
• Scope



Applies only to electrically powered pedelecs developed or licensed by Bafang. It is suitable for city and trekking bikes, which have been developed for road use. The engine is not suitable for sport competitions.

Identification

The following graphic, is the identification numbers of the product, which are shown on the housing:



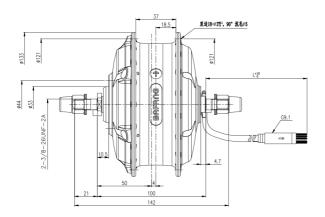
Note: Content in the label is important information about this product. Please do not remove the information from the motor.

6.2 SPECIFICATIONS

Motor model: FM G312.250.D

Rated power (W)	250
Rated voltage (V)	36
Waterproof	IPX5
Certification	CE-EMC
Outdoor Temperatures	-20 °C~45 °C

6.2.1 Outline and geometric size



OLD: 100mm Shaft length: 142mm Motor cable length: L=250mm (Optional)

6.2.2 Surface

Shockproof black and silver coating

6.2.3 Storage Information

The pedelec should be stored in a ventilated dry room. Avoid storing the pedelec near strong magnetic objects.

6.3 DRIVE UNIT INSTALLATION

6.3.1 List of Tools to be used

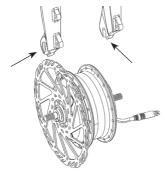


6.3.2 Motor Installation

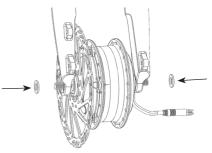
 First fix the disc brake on to non-cable side of the motor and insert the stop pin on to the shaft.



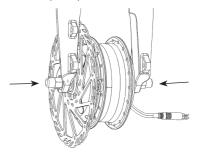
2. Insert the motor into the frame.



3. Mount one 2mm washer on both sides of the frame.



4. Fasten clockwise BC3/8 cap lock nut with open-end wrench at both ends of the motor. Torque requirement: 30-36N.m.



4

6.4 MAINTENANCE

- Maintenance must be carried out by authorized personnel with the correct equipment.
- Do not disassemble the motor.
- Do not use thinners or other solvents to clean the components. Such substances can damage the surfaces.
- Avoid water submerging, to keep the components protected.
- Avoid using high-pressure cleaning jets.
- For prolonged storage, turn off the battery and avoid storing near heat sources.